



Welcome Home





MEZZO WINDOWS . . . QUALITY AT ITS BEST.

It's the ultimate collaboration. Elegant, sleek style mixed with take-charge strength and energy efficiency. The aesthetics are everything you want in a window and the performance power is cutting-edge. Mezzo Windows are made for you.

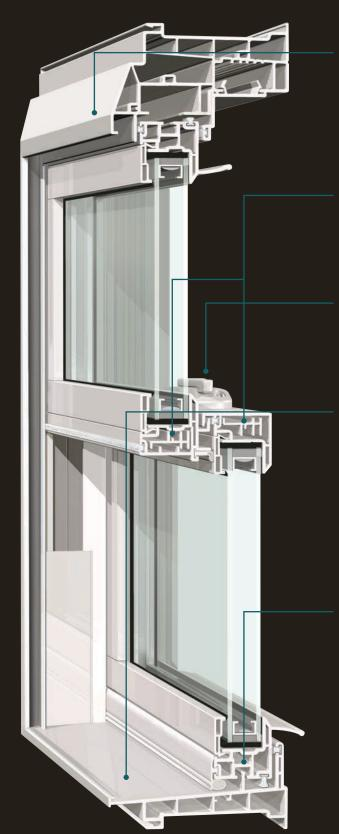
A LEGACY OF EXCELLENCE AND INNOVATION.

There is so much more to the windows in your home than the frame, sashes and glass. The true substance is the quality and expertise built into every step of the design and manufacturing process. In choosing Alside for your window installation, each window is custom-made to fit your window openings precisely. Our more than 70 years of industry excellence stands strong as our legacy of leadership and trust, where customer happiness always comes first.

We also take special pride in our exceptional "Made in America" quality. Our U.S. operations not only champion the tradition of American ingenuity and craftsmanship, they also fortify our nation with quality jobs and economic dollars. Together, we will continue to strengthen the prosperity of our country.









The beauty of our EdgeForce narrowline frame and sashes is subtle and substantial at the same time. The sleek design is visually clean and contemporary, with a larger glass area for exceptional daylighting and outside viewing. And beneath the elegance? Internal chambers are meticulously engineered for structural integrity and enhanced energy efficiency.



CoreFX is a structural component that never quits. This innovative composite reinforcement allows for secure mounting of hardware and the non-conductive material also reduces the transfer of energy for superior thermal performance.1



Stylish and strong, this low-profile secure locking hardware features an indicator that tells you if your windows are left unlocked. But the true beauty of Defense-Tek is its end-of-throw cam shift locking action, expertly constructed for increased protection.



Forecaster elevates both the appearance and performance of Mezzo Windows with its smooth, uniform design. The true sloped sill is expertly crafted to provide a highly efficient drainage system that promotes water runoff without the use of weep holes.²



The benefits distinction here is three-fold: protection from air and water infiltration, increased structural stability and enhanced beauty. The integrated telescoping sill dam effortlessly blends strength with style.



When extreme wind and weather hit your home, Gatekeeper stands strong. Traditional sloped sill designs can allow the sash to bow during powerful winds, but with Gatekeeper interlocking sash-to-sill technology, the sash is channeled firmly into the window frame for a unified wall of strength. Combined with three layers of weatherstripping, Gatekeeper delivers unmatched protection, as well as peace of mind.



Improved form and functionality is the focus of our Ocular screen bulb seal. The compression bulb aids in the installation and removal of the extruded aluminum screen. The snug fit also eliminates light penetration between the screen and frame and helps block insect access.³

Mezzo Windows come standard with a block frame. For enhanced appearance and ease of installation, four additional options also are available.

- 1 Double-hung base model will automatically be upgraded to ST (steel reinforcement) for all units ordered in excess of 48" wide or 84" high.
- ² For larger size windows or to meet specific DP/PG ratings, optional weeps/performance package must be ordered.
- ³ Available only with the full screen option.



1" Nail Fin 1-3/8" Set Back Nail Fin



1-3/8" Set Back Nail Fin with J-channel Adaptor



Stucco Fin



Beauty Forged with Performance

The closer you look, the more you'll see why Mezzo is a standout choice for your home.



FULLY FUSION-WELDED FRAME AND SASH CORNERS create superior strength and a clean, low-profile finished look.



DUAL-PANE, DOUBLE-STRENGTH GLASS increases strength, durability and insulation.



AIRTIGHT INSULATING CHAMBERS enhance thermal performance and durability.



MULTI-LAYER WEATHERSTRIPPING helps block energy loss and protects against inclement weather.



DUAL VENT STOPS for limited and convenient opening of the window for ventilation. (Not available on single-hung or single-sliding windows.)



HIDDEN SCREEN TRACK creates a clean-line design for enhanced visual appeal; half screens are standard, optional full screens available.[†]



High-Performance Glass Packages – Maximize Your Energy Savings Year-Round.

DISCOVER SUPERIOR QUALITY AND ENERGY EFFICIENCY FOR YOUR HOME.

Mezzo's advanced design innovations paired with ultra-efficient insulating glass delivers exceptional functionality and style. Mezzo Windows provide a clean installation because they require no additional wall construction, in comparison to stock windows. Each window is custom-made with various frame and glass options to create the perfect window system for your home. Various selections include:

Frame Type

Double or Triple-Pane Glass
Sized to Exact Opening

Mezzo Windows achieve exquisite detail you'll appreciate every day, from every angle. Reducing energy loss is often the number one reason for purchasing replacement windows. Windows are roughly 80% glass, so it's important to choose the ideal glass system for your home and climate. Upgrading to a high-performance Low-E (low-emissivity) insulated glass package will help further increase year-round energy savings.

Mezzo offers two families of high-performance insulated glass packages:

- ClimaTech® combines insulating Low-E glass, argon gas and the Intercept® Warm-Edge Spacer System that features a unique, one-piece metal alloy, U-channel design that creates an effective thermal barrier.
- ClimaTech ThermD features insulating Low-E glass, argon gas and a stainless steel Intercept Warm-Edge Spacer System for even greater thermal efficiency.




Winter Energy Savings: Low-E insulating glass reduces heat loss by reflecting warm air back into your home.



Summer Energy Savings: Low-E helps block unwanted solar heat penetration to help reduce air-conditioning usage.

ENHANCED CAVITY FOAM OPTION



Mezzo Windows with enhanced cavity foam insulation are different than other windows. The silver-gray foam insulation provides greater thermal protection to keep your home warm in the winter and cool in the summer with less energy spending.

- The foam incorporates high-purity graphite granules into the expanded polystyrene (EPS) raw material.
- Each polystyrene granule contains graphite, giving it a silver-gray color and increasing its insulating performance above conventional EPS foam insulation.
- The carbonized foam material reflects radiant heat, lowers the thermal conductivity and improves the insulation capacity.
- Select chambers of the window are thermally reinforced with the precisioncontoured foam liners to increase energy efficiency and achieve a lower U-Factor.
- U-Factor represents the window's resistance to heat flow and energy loss the lower the U-Factor, the greater the energy savings.
- Available in single-hung, double-hung, sliding and picture windows.

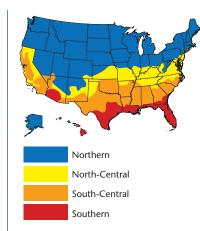
Above and Beyond -



Mezzo Meets Stringent ENERGY STAR® Requirements!

The ENERGY STAR label certifies that the window is a positive choice for energy efficiency, fuel savings and the environment. ENERGY STAR is a government-backed voluntary partnership program sponsored by the U.S. Environmental Protection Agency and the U.S. Department of Energy to help consumers recognize energy-efficient products. It's good for you and good for the environment!

Mezzo Windows meet or exceed stringent ENERGY STAR requirements. Every precision-engineered component contributes to superior energy savings. Advanced technological reinforcements deliver dependable strength while minimizing energy transfer. Premium window performance with everyday affordability.



Mezzo Windows and Alside Patio Doors are available with a variety of glass options. Please consult your window professional to help you choose the best glass package to meet the ENERGY STAR requirements for your home and climate zone.

GLASS PACKAGES SPECIFIC TO YOUR NEEDS.

Insulated glass units* increase the energy efficiency of your windows beyond ordinary clear glass and can tailor the window to your specific climate challenges. The chart below makes it easy to compare the glass performance. The lower the U-Factor, the less energy you'll need to heat your home. The lower the Solar Heat Gain Coefficient (SHGC), the more you'll conserve on air-conditioning.

THERMAL PERFORMANCE COMPARISON4

	Double-Hung		Sliding	
	U-Factor	SHGC	U-Factor	SHGC
Clear Glass	0.46	0.57	0.46	0.58
ClimaTech	0.29	0.30	0.29	0.30
ClimaTech Elite	0.29	0.21	0.28	0.21
ClimaTech ThermD	0.28	0.30	0.28	0.30
ClimaTech ThermD S3	0.28	0.37	0.28	0.37
ClimaTech ThermD Elite	0.28	0.21	0.27	0.21
ClimaTech ThermD with Enhanced Cavity Foam	0.27	0.30	0.27	0.30

⁴ Whole window values, standard Mezzo offering with composite reinforcements. ST and HP performance values are also available.

AIR/WATER/STRUCTURAL RESULTS⁵

	Air	Water	Structural
Mezzo Base	0.17	5.43	>/= DP20
Mezzo ST	>/= 0.08	>/= 6.06	>/= DP35

⁵ These performance tests were done in a certified fenestration laboratory, actual numbers may vary by size and geographical location.

TESTED AND PROVEN.

Mezzo Windows meet or exceed Air, Water and Structural Loads performance requirements as determined through ASTM (American Society for Testing and Materials) test methods, the globally recognized standards for product quality and safety.

Sliding Windows



SIMPLICITY AND EASE.

Visually sleek and deceptively strong, sliding windows are distinct in their slim silhouette, ample glass area and smooth gliding action. Mezzo Dual Sliding Window sashes slide horizontally for easy opening and closing and lift out for convenient cleaning. The heavy-duty construction and weathertight fit ensure excellent performance and protection.

- Narrowline frame and sashes with fusionwelded corners for exceptional beauty, strength and energy efficiency.
- Insulated glass unit with double-strength glass and warm-edge spacer system provides superior thermal protection and longevity.
- Embedded, multi-chambered construction creates airtight insulating compartments for increased thermal performance and strength.
- Non-conductive, composite reinforcement in the meeting rails allows for secure mounting of hardware and improves energy efficiency.⁶
- Nylon-encased dual brass roller system for easy-glide performance.
- Hidden screen track for a neat, clean appearance.



Comfortable, playful and practical home is inspired by life.

Near Right: Quiet and smooth operation is assured with a precision-engineered roller system. **Far Right:** Sash vent stops allow fresh airflow.





Wide-open volume and natural light, the perfect stage for the perfect day.

Below: The easy-to-clean feature of Mezzo Double-Hung Windows adds to its popularity. Simply tilt in the sashes to access both sides of the glass from inside your home.





Above: Narrowline frame and sashes enhance the aesthetic appeal, inside and out.

Double-Hung Windows

FOREVER IN STYLE.

Mezzo's refined and purposeful design stays true to the classic double-hung style, yet exudes a cool, contemporary elegance with clean lines and crisp corners. The double-hung window is equally loved for its carefree functionality. No need to struggle with hard-to-reach areas. Both sashes tilt in to allow easy cleaning from inside the comfort of your home.


Built for everyday wear and tear, the expertly constructed sashes raise and lower easily on a constant force balance system, thus eliminating sash cords, weights and pulleys. Both the beauty and smooth operation of Mezzo Double-Hung Windows will be a simple pleasure.

- Narrowline frame and sashes with fusion-welded corners for exceptional beauty, strength and energy efficiency.
- Integrated sash-to-sill interlock provides a unified wall of strength; prevents the sash from bowing in extreme winds.
- Non-conductive, composite reinforcement in the meeting rails allows for secure mounting of hardware and improves energy efficiency.⁷
- True sloped sill creates a highly efficient drainage system to prevent water and debris accumulation.
- Constant force balance system provides smooth raising and lowering of sashes.
- Hidden screen track for a neat, clean appearance.

Picture Windows and Special Shapes

SOMETIMES BOLD, ALWAYS BEAUTIFUL.

The true beauty of the picture window is its versatility. Whether grand or small, alone or combined with other window styles, Mezzo Picture Windows and Special Shapes make a statement of quality. The narrowline frame and full glass exposure offer an unobstructed outdoor view, while the high-performance insulating components provide a strong shield of protection against harsh weather and energy loss.



Above: Picture windows and special shapes invite creativity when designing your home's window system. Use alone or combine multiple units to create a dramatic focal point.

- Narrowline frame with fusion-welded corners for exceptional beauty, strength and energy efficiency.
- Insulated glass unit with double-strength glass and warm-edge spacer system (picture windows), provides superior thermal protection and longevity.
- Embedded, multi-chambered construction creates airtight insulating compartments for increased thermal performance and strength.
- Choose from a variety of architectural styles, including Circle Top, Quarter Arch, Eyebrow, Half Eyebrow, Ellipse, Full Circle, Hexagon, Octagon, Pentagon, Cathedral, Trapezoid, Triangle and more.



Casement and Awning Windows

THE PINNACLE OF UTILITY AND DESIGN.

There's more to casement and awning windows than meets the eye. There's history and practicality, merging the old-world craftsmanship of a charming crank handle with the refined details of today's advanced window technology. Featuring a low-profile, easy-touch handle, the casement sash gently opens outward, while the awning window opens up and out.

CASEMENT WINDOWS

- Exterior sash design creates the appearance of a larger glass area with an attractive slimline look.
- Step-down frame with three weatherstripping seals provides a tight seal during inclement weather.
- Positive crank mechanism ensures easy operation when opening and closing the sash.
- Multi-point locking system ensures a tight seal and increased comfort.
- Multiple lite configurations available in a single mainframe.
- Combine casement and fixed lite windows to add striking beauty and increased visibility.

AWNING WINDOWS

- Exterior sash design gives the window the appearance of a larger glass area with an attractive slimline look.
- Heavy-duty, state-of-the-art hinge system provides easy operation from inside the home.
- A dual locking system on each side of the window.
- Multiple lite configurations available in a single mainframe.
- Combine with fixed lites to allow for convenient ventilation while creating increased visibility.



Bay and Bow Windows

BRING OUT THE CHARACTER.

A striking focal point, a cozy reading nook, a bright display of herbs and flowers – anything is possible with bay and bow windows. Each of these windows can transform your room from basic to beautiful.





BAY AND BOW WINDOWS

- 1-1/4" furniture-grade veneer is standard in the construction of head, seatboard and jambs.
- Head and seatboard are available in oak or birch veneer finishes and ready for painting or staining.**
- 3" pre-insulated seatboard option.
- Slimline reinforced mullion design.
- Bay and bow windows are available in a variety of colors and finishes.
- Exterior roof system available with optional copper or painted aluminum roof clad kits.

AVONITE SEATBOARD OPTIONS



Sliding Patio Doors

LEGENDARY QUALITY WITH MODERN DETAIL.

There's no better measurement for a patio door than performance. From a quality design and excellent construction to smooth operation and enduring beauty - sliding patio doors are a premier choice. Each door combines best-in-class manufacturing technology with artistic detail to provide an entry that's beautifully welcoming and always weathertight. Choose from three distinctive styles in Contemporary, Classic and French.

- Premium vinyl mainframe and sash extrusions are colored throughout - won't chip, peel, crack or warp and never needs to be painted.
- Mainframe and sash feature a double-wall design and multi-chambered construction for increased strength.
- 1" thick insulated glass unit with warm-edge spacer system saves energy year-round.
- Dual internal/external weatherstripping on the sash ensures optimal energy efficiency.
- Steel reinforcements at the interlocks and lock rails increase structural integrity.

- Precision-engineered tandem roller system ensures easy and quiet door operation.
- Heavy-duty extruded aluminum screen features four adjustable rollers for smooth gliding.
- Available in a 2-panel style in 5', 6' and 8' widths; 3-panel styles in 9' and 12' widths; and a 4-panel style in a 12' width with center panels that open to each side.
- Choose from a variety of solid colors, hardware finishes and grid patterns to complement your Mezzo Windows.



A naturally point of view.

CONTEMPORARY AND CLASSIC PATIO DOOR HANDLES



Contemporary, Classic and French-style exterior patio door handles are available in white, almond and desert clay.

Opposite page

upper left: The Contemporary-style patio door features 3"

design. Opposite

combines French

door charm with floor space-saving functionality.



White



Almond



Desert Clav



Bright Chrome



Brushed Chrome



Bright

Brass



Antique Brass

FRENCH PATIO DOOR HANDLES



White



Desert

Clay

Bright

Chrome



Chrome

Bright Brass



FrameWorks® Color Collection

EXCEPTIONAL STYLE FOR EVERY HOME.

Beauty and vision, performance and strength – it all comes together in Mezzo's exciting collection of styles, colors and custom accents. Our FrameWorks exterior colors feature a cutting-edge polyurethane coating technology with heat-reflective pigments for a remarkably strong and fade-resistant finish.

COLOR OPTIONS






Design Options


GRID OPTIONS

Decorative grids lend an added measure of style and dimension to your windows. All grids are enclosed within the insulated glass unit for easy cleaning. Select a grid profile and pattern to achieve your ideal finished look. Designer grids are also available for design flexibility.



OBSCURE GLASS

Obscure glass styles offer privacy for bathrooms and other areas of your home without blocking the natural light.



⁷ Black, Architectural Bronze and Silver exterior finishes are available with a White or Almond interior only. 8 Available in a pewter finish only.

Peace of Mind



Smarter choices for a Detter World,

today's homeowners are happily choosing green.

THE ALSIDE LIFETIME LIMITED WARRANTY.

Mezzo Windows are made by Alside, a recognized leader in product innovation, manufacturing excellence and uncompromising quality control. That's a reputation you can count on, from the day your windows are installed until the day you sell your home. And to make your buying decision easier, Alside backs all Mezzo Windows with a Lifetime Limited Warranty,* one of the strongest in the industry, along with an optional glass breakage warranty. In addition, our FrameWorks Color Collection exterior finishes carry a 10-year fade-resistance warranty – further assurance of lasting performance and value.











GREEN INSPIRATION.

Exceptionally energy-smart and weathertight, Alside Windows and Patio Doors not only help reduce fuel consumption needed to heat and cool homes, they also boast a long service life and achieve optimal material use and minimal waste in production. Virtually all in-plant vinyl scrap is recycled into other useful products, further reducing the environmental impact of waste. Vinyl windows also are eco-friendly because vinyl resin is derived largely from common salt – a sustainable and abundant natural resource!9

⁹ Source: A Clear View – Vinyl Windows and the Environment. American Architectural Manufacturers Association (AAMA) and The Vinyl Institute (VI).





